



A Ten-University Collaborative Supporting Ohio's Knowledge Economy

Jeff Agnoli
Ohio State University
Office of Corporate Partnerships

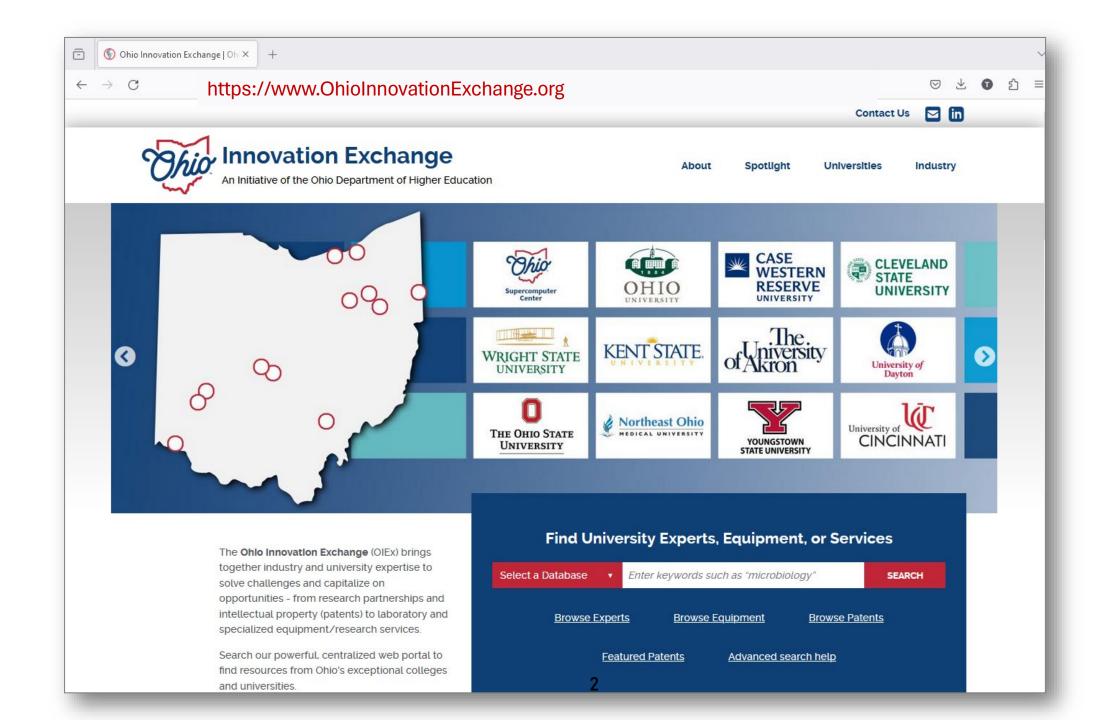
Office of Corporate Partnerships agnoli.1@osu.edu

Kate Byrne
Digital Science

Product – Research Workflows k.byrne@digital-science.com

Tim Cain
Ohio University

Office of Research caint@ohio.edu



Innovation ...

History: Edison, Wright Brothers, Armstrong
Innovation districts – Columbus, Cleveland, Cincinnati
Regional networks Grants, investments, venture capital

Ecosystem ...

7th largest population in the U.S – US Census

200+ institutions training next generation

- •14 public universities with 24 regional campuses
- •23 community colleges
- •75 private, non-for-profit universities


Economy ...

7th largest economy and labor force in the U.S.
Advanced manufacturing, aerospace, advanced
mobility, automotive, distribution & logistics technology,
cyber, healthcare, financial services
48% of US pop lives within 500 mi of State's capital.







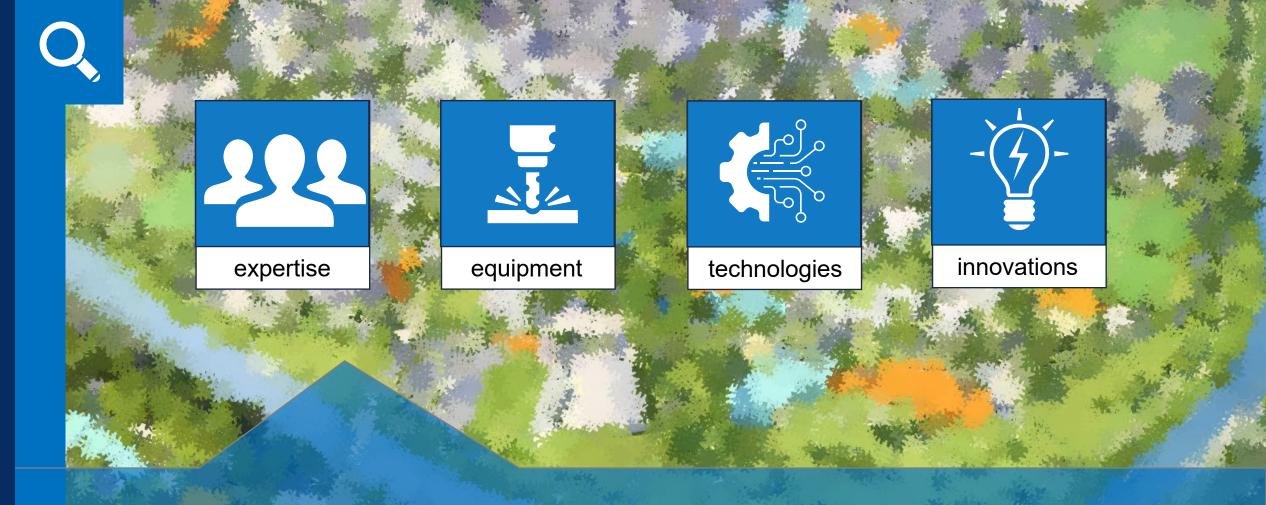


Knowledge Economy

Historical barriers
Innovation → application → public good
Cross-sector collaboration



" Cannot easily find...





"I am looking for an experienced expert who is interested and able to assist my company in exploring a design idea ... product innovation ... production line anomaly ..."





	INSTITUTION	FACULTY	PUBLICATIONS	GRANTS	PATENTS	FEATURED PAT.	EQUIPMENT
1	Case Western Reserve	4,249	138,994	4,460	10,534	350	63
2	Cleveland State University	277	6,595	238	1,170	28	-
3	Kent State University	17	onboarding		909	-	-
4	Northeast Univ College of Med	51	577	26	172	-	-
5	Ohio State University	2,846	217,754	5,900	9,394	262	1,598
6	Ohio Supercomputer Center	14	203	17	-	-	3
7	Ohio University	546	17,232	588	1,521	119	91
8	University of Akron	92	7,106	346	3,184	62	302
9	University of Cincinnati	2,723	134,871	2,190	2,992	96	288
10	University of Dayton	376	170	3	735	-	-
11	Youngstown State University	121	onboarding		16	-	-
12	Wright State University	pending					
	RECORD COUNT TOTALS	11,312	523,502	13,768	30,627	917	2,345



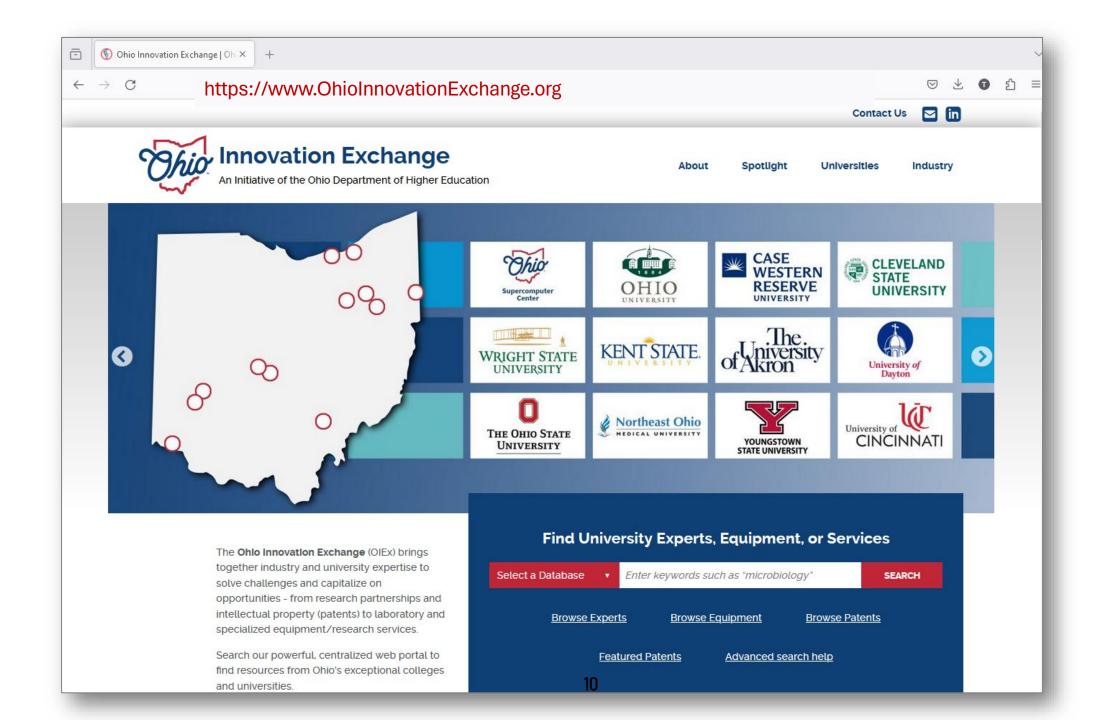














- Improving visibility to university research experts and resources for
 - Industry
 - Government Agencies and NGOs
 - Economic Development Offices
 - Trade Associations
- Advancing Ohio's innovation and commercialization
- Fostering collaborations; talent and workforce development, matchmaking services, entrepreneurs to established start-ups, etc.

UNIVERSITIES

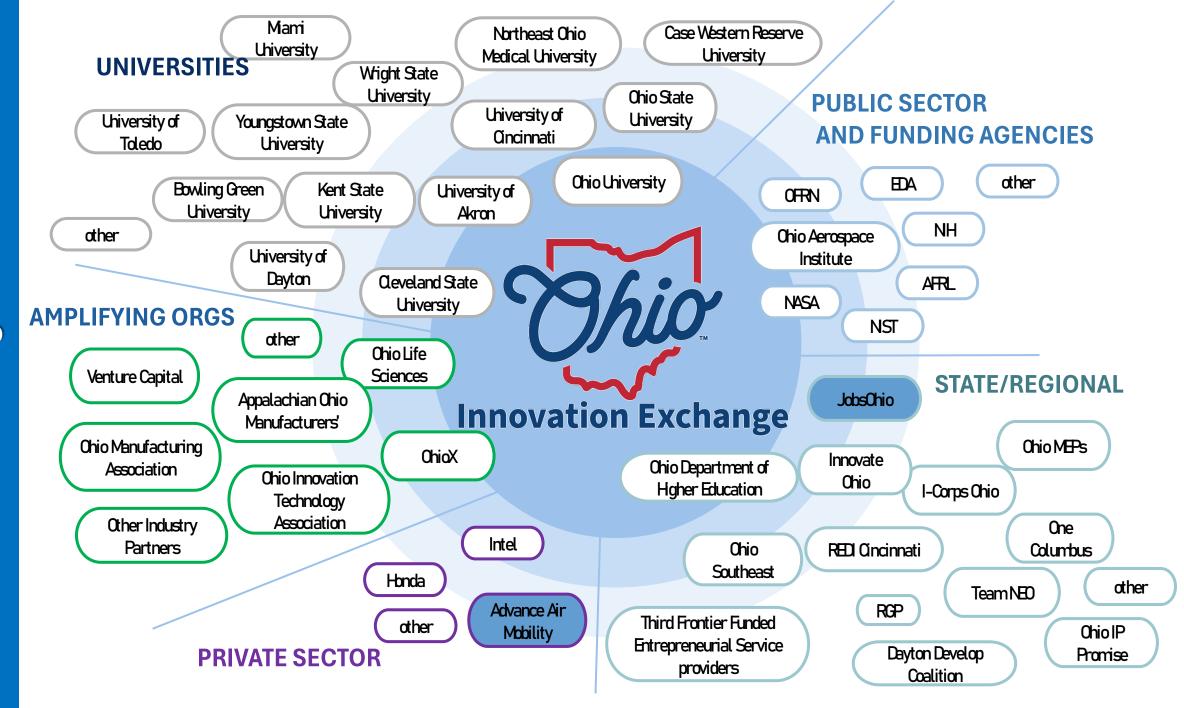


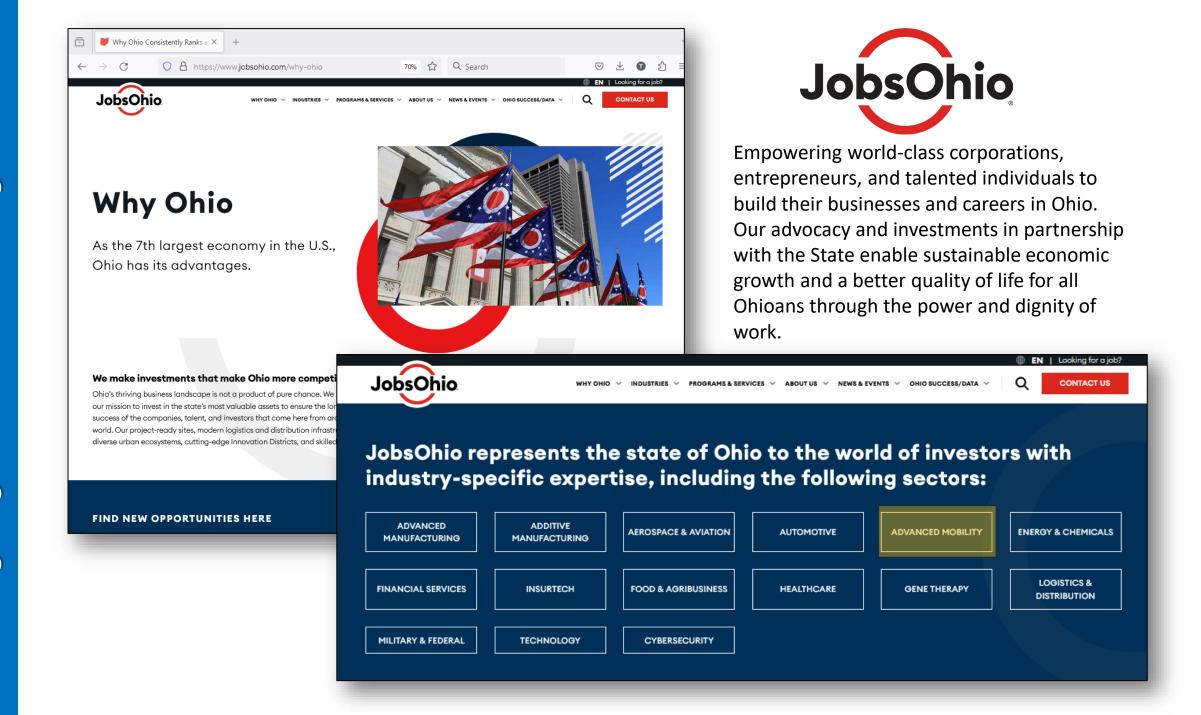
PUBLIC SECTOR & FUNDING AGENCIES

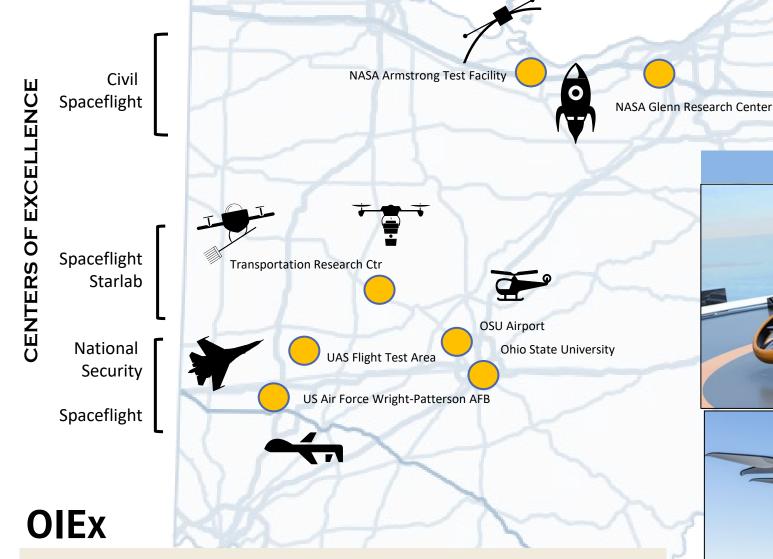
AMPLIFYING ORGANIZATIONS

STATE/REGIONAL

PRIVATE SECTOR







- » Helping to identify academic SMEs across institutions
- » Facilitating academic/industry terminology crosswalk to improve discovery

ADVANCED AIR MOBILITY





